#### **DIGITAL DOWNLOAD**

# Chart Deck

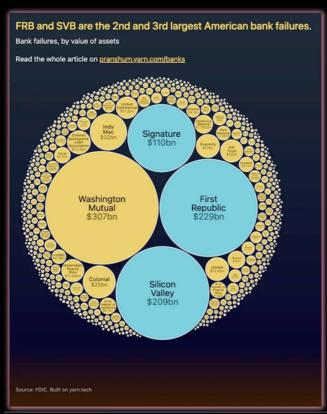
**FUTURES RADIO SHOW EP. 424** 

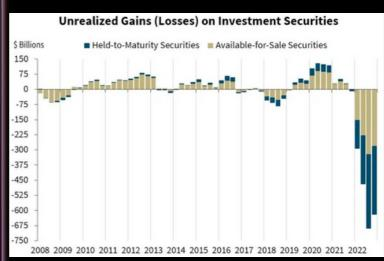


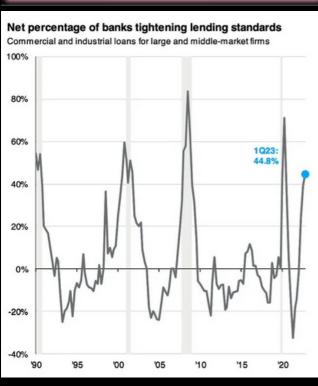


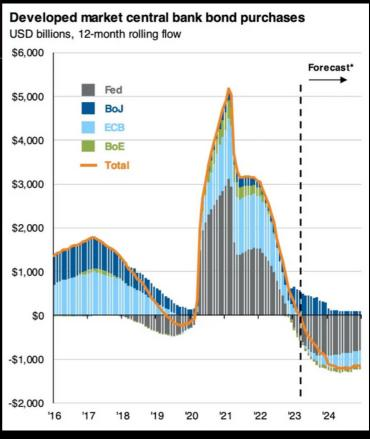
## Markets & Mayhem

#### How much trouble are the banks in?

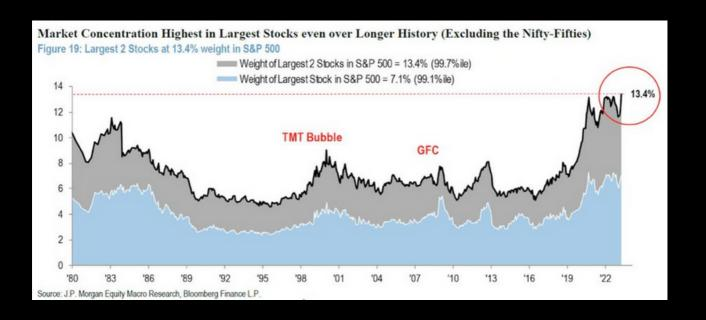




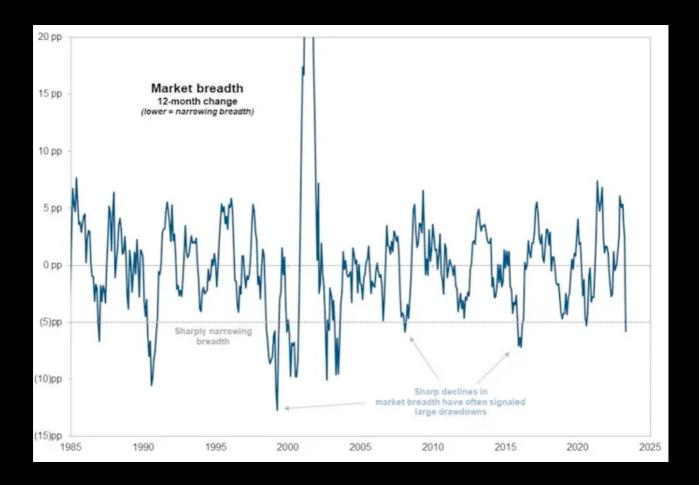


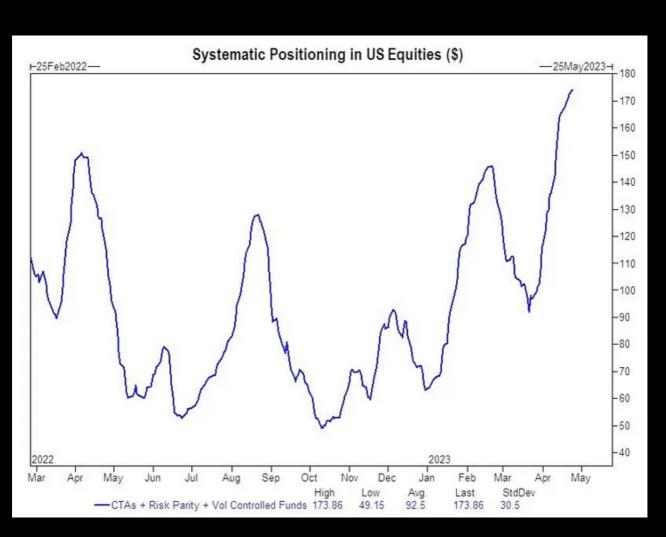


#### How are market holding up?

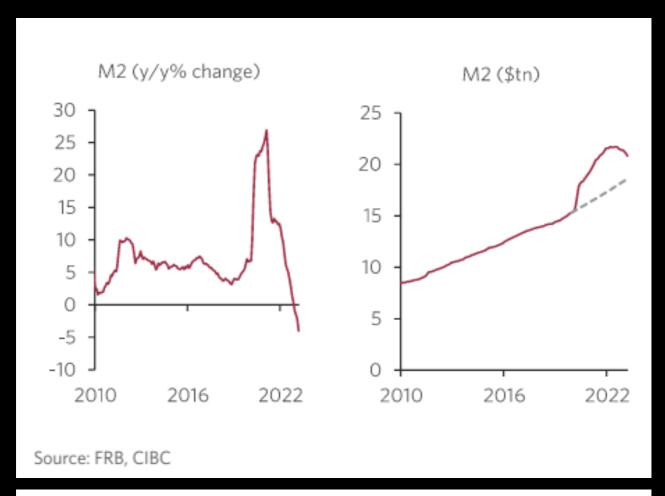








#### Is all of this a fiscal issue?

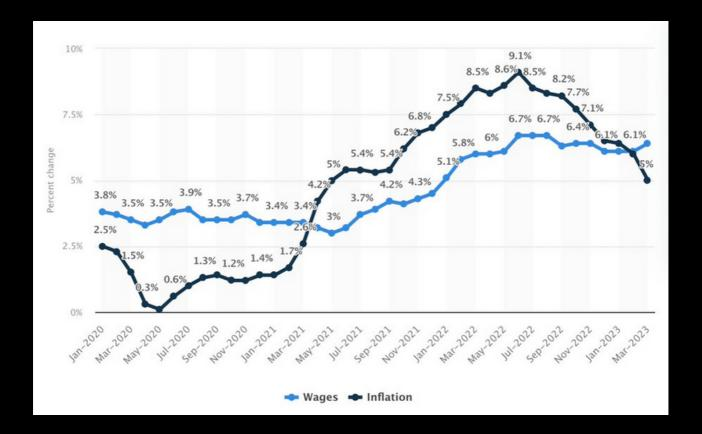




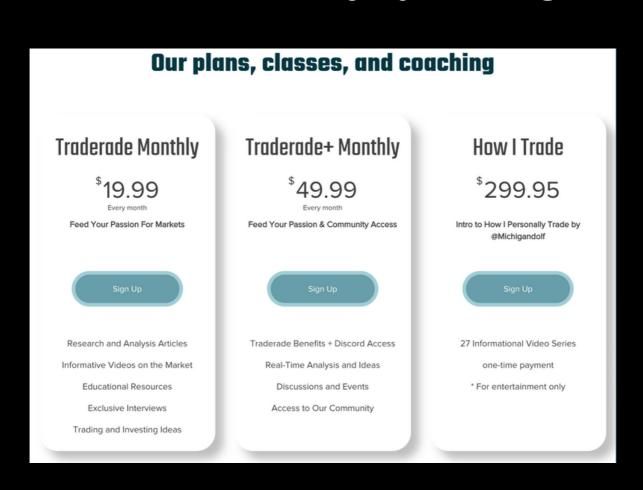


Note: Shaded area represents recession, as determined by the National Bureau of Economic Research. Source: U.S. Bureau of Labor Statistics.






### Join Traderade Today by Clicking Here



# 2 Jason "Against All Odds"

#### Some of Jason's lastest tweets



Gold is extremely strong but it is sitting right under resistance. Gold is still in a buy signal on all time frames for me. Let's see if it can make it out of this range.





France made a new all time high.





The mexican peso continues to rip higher!



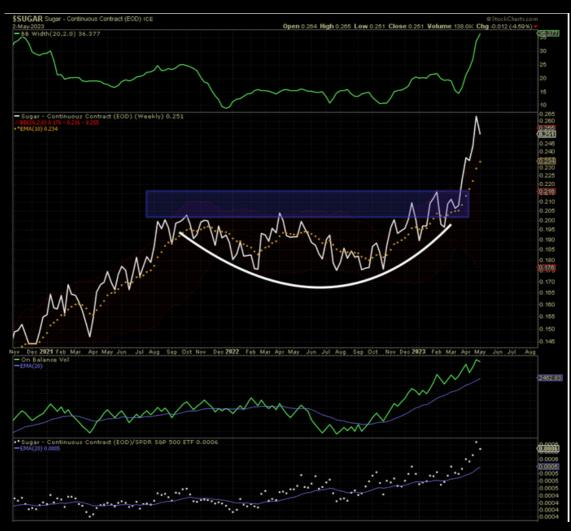


Global breadth and the global market. Breadth usually leads the market. Waiting...



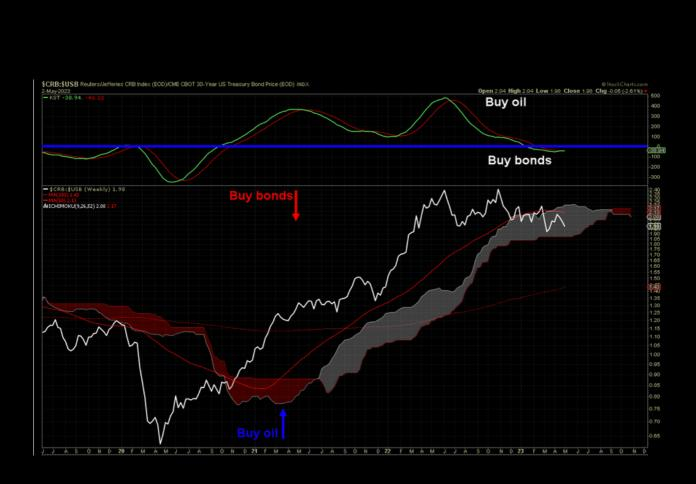
#### Follow Jason's YouTube Channel

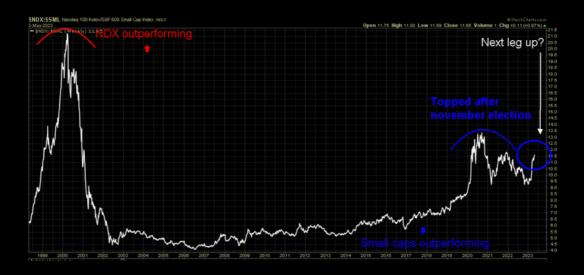
## What Jason is looking at right now

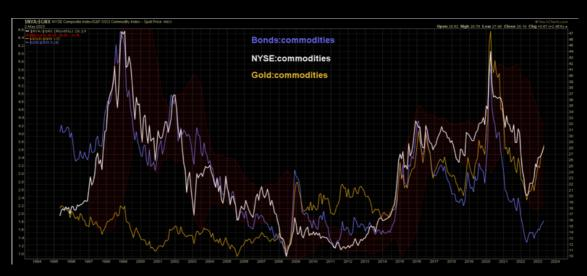


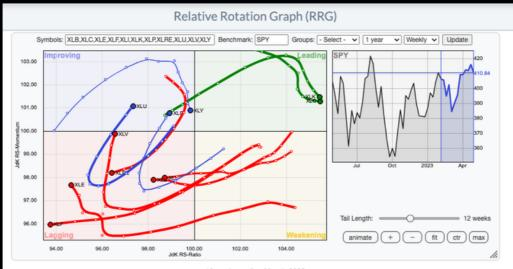












#### 12 weeks ending May 1, 2023

chart	visible	tail	symbol	name	sector	industry	price	%chg
649			XLK	Technology Select Sector SPDR Fund			149.51	■ 6.7
687			XLC	Communication Services Select Sector SPDR Fund			58.78	<b>7.2</b>
649	<b></b>		XLU	Utilities Select Sector SPDR Fund			68.26	1.6
049	<b></b>		XLP	Consumer Staples Select Sector SPDR Fund			77.29	■ 6.4
049	<b></b>	100	XLY	Consumer Discretionary Select Sector SPDR Fund			146.55	1-0.8
040			XLF	Financial Select Sector SPDR Fund			32.33	-11.0
040			XLE	Energy Select Sector SPDR Fund			80.51	-9.8
089			XLRE	Real Estate Select Sector SPDR Fund			36.76	-7.7
089			XLV	Health Care Select Sector SPDR Fund			133.64	11.3
689			XLB	Materials Select Sector SPDR Fund			79.73	1-2.4
649			XLI	Industrial Select Sector SPDR Fund			99.49	1-2.2
049			SPY	SPDR S&P 500 ETF			410.84	11.1

Past performance is not indicative of future results. Neither Anthony Crudele nor Futures Radio Show Guest guarantees any specific outcome or profit. You should be aware of the real risk of loss in following any strategy or investment discussed on this website or on the show. Strategies or investments discussed may fluctuate in price or value. Investors may get back less than invested. Investments or strategies mentioned on this website or on the show may not be suitable for you. This material does not take into account your particular investment objectives, financial situation or needs and is not intended as recommendations appropriate for you. You must make an independent decision regarding investments or strategies mentioned on this website or on the show. Before acting on information on this website or on the show, you should consider whether it is suitable for your particular circumstances and strongly consider seeking advice from your own financial or investment adviser.

